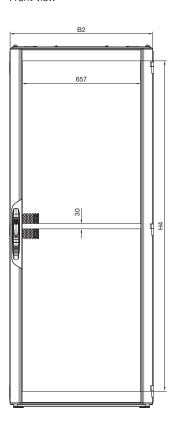
IT infrastructure

IT rack systems

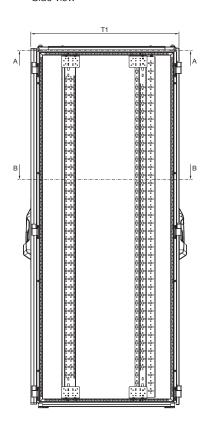
Network/server racks VX IT

with vented doors, with 482.6 mm (19") mounting angles, standard, W 800 x D 800 mm

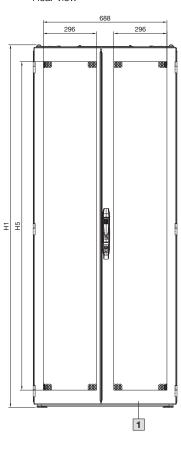
Front view




Side view



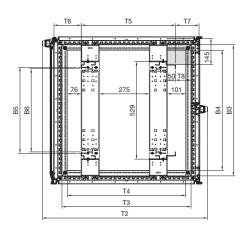
Rear view



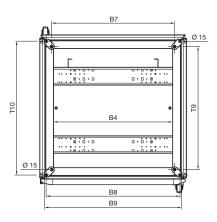
Section A – A



Section B - B



Bottom view



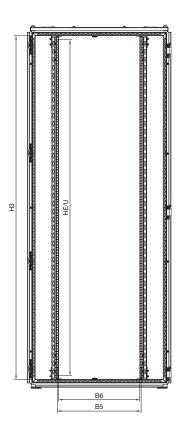
IT infrastructure

IT rack systems

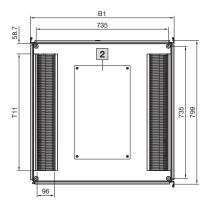
Network/server racks VX IT

with vented doors, with 482.6 mm (19") mounting angles, standard, W 800 x D 800 mm

Front view without doors



Top view



- B1 = Overall width without side panels
- = Width of front door
- = Clearance of enclosure frame
- B4 = Clearance base opening (footprint of frame excluding levelling feet, inner edge)
- = Mounting dimension 19" = Clearance within the 482.6 mm (19") B6 mounting level

 B7 = Footprint of levelling feet
 (attached to the base frame)
- = Footprint of levelling feet
- (attached to the frame corner pieces)
- В9 = Footprint of frame excluding levelling feet, outer edge
- H1 = Overall height
- = Clearance of enclosure frame
- H4 = Height of vented area, front door
- H5 = Height of vented area, rear door
- = Overall depth without handles
- = Overall depth with handles
- = Clearance of enclosure frame

- Clearance of enclosure marine
 Clearance base opening
 Distance between 482.6 mm (19") mounting levels
 Clearance in front of 482.6 mm (19") mounting level
 Clearance behind 482.6 mm (19") mounting level
- T8 = Distance between frame and 482.6 mm (19") mounting level, rear
- = Footprint of levelling feet Т9
- (attached to the base frame)
- T10 = Footprint of levelling feet
 - (attached to the frame corner pieces)
- T11 = Depth of brush strip
- 1 5303.114 rear door, one-piece
- 2 Cut-out for fan mounting plate 5502.010

Note:

- With fitted side panels, the overall width B1 is increased by 9 mm
- Depending on the baying connector, the distance between bayed enclosures is either 1 or 3 mm
- Clearance for PDU:
- Depth = T8 + 50 mm/width = 145 mm

Model no. DK	U	Width dimensions mm								Height dimensions mm				Depth dimensions mm											
		B1	B2	ВЗ	B4	B5	B6	B7	B8	B9	H1	НЗ	H4	H5	T1	T2	T3	T4	T5 ³⁾	T61)	T72)	T8	T9	T10	T11
5303.114	24	799	793	711	652	465	451	675	735	751	1217.5	1111	1038	1026	825	910	711	652	520	150	129	85	675	735	650
5307.114	42	799	793	711	652	465	451	675	735	751	2017.5	1911	1838	1826	825	910	711	652	520	150	129	85	675	735	650
5312.114	47	799	793	711	652	465	451	675	735	751	2217.5	2111	2038	2026	825	910	711	652	520	150	129	85	675	735	650

¹⁾ Min. distance 50 mm 2) Min. distance 54 mm 3) Max. distance 695 mm